

KPR877 EMI/RFI SHIELDED TWIN PACKAGED BLOWER



Find additional information on this model at kooltronic.com, or use the Technical Documents QR below.

Technical Documents



TECHNICAL DATA^{*}

		CFM @	Cutoff	RPM	Amps			Approximate Weight	
Model	Volts	0" S.P.	S.P.	Nominal	Run.	L.R.	Watts	Lbs.	Kg.
KPR877A	115	525	0.82	1500	1.3	1.9	140	33	15
KPR877B	115	525	0.82	1500	1.3	1.9	140	33	15
KPR877C	115	525	0.82	1500	1.3	1.9	140	33	15
KPR877D	115	525	0.82	1500	1.3	1.9	140	33	15

UL/CSA ball-bearing motors code

Packaged Blowers

power cord

STANDARD FEATURES

Dual inlet quadruplex blower design for

Attractive 19-inch [482.6mm] stainless steel grilles

EIA-notched flanges and baked powder finish

525 CFM Capacity

EMI/RFI Shielding

Filter

maximum airflow

Exhaust guards included

Heavy-gauge steel shell with

Inlet air cools motor for longer life

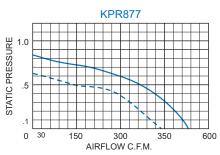
Three foot [0.9m] (minimum) 3-wire

Shielding available for all KOOLTRONIC

ACCESSORIES AND OPTIONS

Adapters Airflow Switch Automatic Speed Control Filter Recoating Adhesive Grille Assemblies for replacement Other voltages and frequencies **Replacement Filters** Special external paint finishes Special line cord or connectors

PERFORMANCE GRAPHS

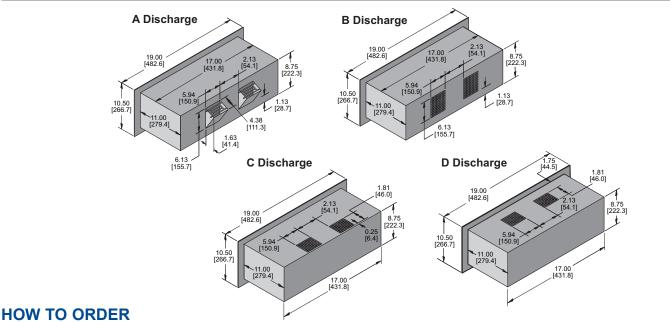


Airflow vs. static pressure curves are shown for 60 Hz (solid line) and 50 Hz (broken line) inputs. Static pressure is in inches of water.

		CFM @	Cutoff	RPM	٨٣			Approz	
Madal	Valta	0				1ps	14/-44-		5
Model	Volts	0" S.P.	S.P.	Nominal	Run.	L.R.	Watts	Lbs.	Kg.
KPR877A	115	525	0.82	1500	1.3	1.9	140	33	15
KPR877B	115	525	0.82	1500	1.3	1.9	140	33	15
KPR877C	115	525	0.82	1500	1.3	1.9	140	33	15
KPR877D	115	525	0.82	1500	1.3	1.9	140	33	15
* 115\/ 60 Hz	operation II	navailable in 2							

115V, 60 Hz operation. Unavailable in 230 VAC.

DIMENSIONS AND DISCHARGE LOCATIONS inches [metric]



Specify model number, adding discharge suffix A, B, C or D. Example: KPR877A. Unavailable in 230 VAC.

Dimensions, inches [mm], are for reference only and subject to change.

kpr877.qxd (8/8/23) (CDR: 20498)



KPR877 EMI/RFI SHIELDED TWIN PACKAGED BLOWER

DESCRIPTION

The KOOLTRONIC EMI/RFI shield conforms to the latest technology in attenuation of electromagnetic interference. The *KPR Series* combines this shield with *Standard Twin Packaged Blowers*. In addition, the shielded front end can be incorporated into the entire broad line of KOOLTRONIC Packaged Blowers, as an option, with a few dimensional changes. This same front end can also be used as an enclosure accessory. See EMI-Shielded Filter-Grille Assemblies.

KOOLTRONIC achieves a high degree of EMI attenuation by the use of proven techniques and scrupulous production and quality controls. The honeycomb element and copper and tin-plated iron wire gasketing are sandwiched between a plated unitized steel frame and the plated flange welded to the cabinet. These are rigidly clamped in place with precision-torqued Allen head cap screws. This permits high clamping pressures for maximum EMI attenuation without distortion. The use of metallic chromate finish on the steel frame and corrosion-protected aluminum honeycomb provides uniform high attenuation and minimum internodal resistance. No conductive plastics are used. A full mounting flange provides a continuous conductive surface for interface with the user's cabinet.

KOOLTRONIC also offers a full line of *EMI-Shielded Filter-Grille Assemblies*, independent of the blower package. These assemblies can be used at remote inlet or discharge locations, for EMI-protected air paths.

EMI/RFI-shielded fronts, in packaged blowers or used separately, do not reduce air delivery.

STANDARD FEATURES

RUGGED CONSTRUCTION: Precision-engineered heavy-gauge steel construction insures blower will stand up under tough industrial applications. EIA-notched flanges extend 17" [431.8mm] blower cabinet to 19" [482.6mm] panel width.

BAKED POWDER FINISH: Durable, baked-on gray powder finish is standard. Other finishes are available.

PRECISION BALL-BEARING MOTORS: All motors, whether permanent split capacitor or shaded pole, are UL/CSA Recognized, and include automaticreset thermal overload protection. Designed for low temperature rise, KOOLTRONIC motors are also cooled by the blowers' intake air, for maximum motor life. All motors meet Federal Specification CC-M-1807A, and include double-sealed or double-shielded precision ball bearings which meet Federal Specification FF-B-171A. Special permanent lubricants perform over a broad temperature range: -20°F (-28.9°C) to 250°F (121.1°C). Consult KOOLTRONIC for motors designed to meet military or extreme environmental specifications.

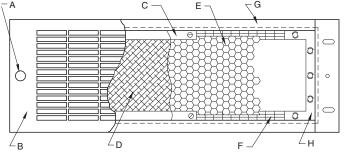
POWER: 115 VAC, 50/60 Hz is standard. Unavailable in 230 VAC. For multi-phase power, other voltages and frequencies or brushless DC applications, consult KOOLTRONIC.

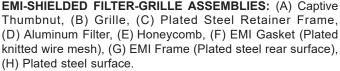
GRILLE: All units include attractive 19" [482.6mm] wide stainless steel grilles with knurled captive fasteners for easy removal. Grille area is 65% open and complies with OSHA and UL safety standards.

FILTERS: The filters included with all packaged blowers consist of a multi-layer grid of sturdy, corrugated aluminum in a one-piece aluminum frame. Adhesive coated to trap particulate matter, they are easy to remove, wash and treat with KOOLTRONIC A-16, an adhesive-rejuvenating spray. Filters must be kept free of accumulations, to prevent reduction or loss of performance and/or damage to equipment.

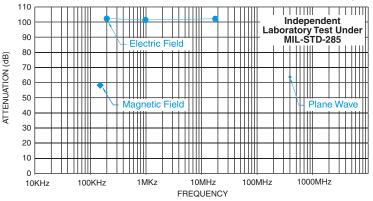
POWER CORD: All 115 VAC, 50/60 Hz units are supplied with a minimum of 36 " [914.4mm] three-wire cord with molded plug included, internally grounded and securely locked to the case by a strain relief bushing. Special lengths and/or plugs are available.

EXHAUST GUARDS: Included on all packaged blowers.





Attenuation Levels of Standard KOOLTRONIC EMI Shielding





For assistance in model selection, contact KOOLTRONIC or use one of our design aid software programs, available FREE.



KPR877 EM/RFI SHIELDED TWIN PACKAGED BLOWER

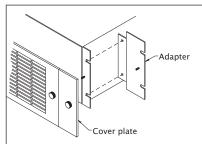
ACCESSORIES AND OPTIONS*

ADAPTERS: (Set of two) These extend the width of any 19" [482.6mm] KOOLTRONIC Packaged Blower to permit mounting in a cabinet designed for 24" [609.6mm] units. The EIA-notched adapters are covered by a plate of mirror-finish stainless steel to match KOOLTRONIC Standard Grilles.

These adapters are non-structural. Therefore, Packaged Blowers must be supported at the rear, due to their weight.

Models					
Mirror	Height				
Finish	Inches [metric]				
KA24-10M	10.50 [266.7]				

AIRFLOW SWITCH: Protects equipment against damage caused by loss of cooling airflow by activating an alarm or turning off power. The switch can be mounted on any suitable surface which allows the stainless steel air vane to be placed in the critical airstream. This switch is a single-pole double-throw type, with normally



open and normally closed contacts. To order integrated airflow switch add -XX10 to model number. To order as external accessory, see Kooltronic website.

AUTOMATIC SPEED CONTROL: The Kooltronic Fan and Blower Automatic Speed Control (Part Number KSC100) is a solid state "smart" controller packaged in a NEMA 1 type enclosure for remote mounting. The allowable input power supply range is 95 to 250 Volts, 47 to 63 Hz. It is furnished standard with an IEC 320 connector, a power supply fuse and a temperature sensor. Additional temperature sensors are optional. Power cord is not provided.

The controller will operate single or multiple fans or blowers of compatible voltage and frequency up to a combined load of 6 Amps. The controller may be operated by either a control voltage signal of 0 to 10 VDC, a control current signal of 0 to 20 mA or one to three temperature sensors. With multiple temperature sensors the controller will respond to the highest sensed temperature.

The control circuit board is furnished with a terminal strip for field connecting the sensor and fan wires. A pressure type strain relief connector is furnished in the enclosure. If required by installation or by code, this connector can be replaced with a 1/2-inch [12.7mm] trade size conduit connector.

A wide variety of control logic options can be field programmed into the controller by means of a board mounted DIP switch. These include fan idle or starting speed at 30%, 40%, 50% or 60% of supply voltage, fan on or off below the idle setting, control temperature setting at 86°F (30°C), 95°F (35°C), 104°F (40°C), 113°F (45°C), and temperature differential settings of 7°F (4°C) and 18°F (10°C). The selectable fan on/off feature is operative when the temperature(s) drop below the control temperature setting.

Consult factory for use with compatible Kooltronic fans or blowers.

FILTER RECOATING ADHESIVE: This compound is a superior product for recoating filters after washing. The adhesives penetrate dirt layers to keep the filter surface tacky for longer effective performance between washings.

Part No. A-16.

Model

FILTERS FOR REPLACEMENT: All KOOLTRONIC filters consist of a multi-layer grid of sturdy corrugated aluminum, securely held in a one-piece aluminum frame. Filters are required wherever air is drawn into an electronics enclosure or related cooling equipment to keep internal parts as clean as possible.

A non-drying adhesive coating traps a high percentage of particulate matter. These filters are reuseable, they may be washed and recoated with the appropriate filter recoating adhesive. Replacements are available for those which become damaged or otherwise non-serviceable.

Part No. 8751F (16.63" x 8.38" x 0.50" [422.4mm x 212.9mm x 12.7mm])

GRILLE ASSEMBLIES: These assemblies are ideal for venting applications on the enclosure. These attractive grilles are made of mirror-finish stainless steel. All are 19" [482.6mm] wide. They are 65% open, comply with OSHA and UL safety standards, and include knurled captive fasteners for easy attachment and removal.

EMI/RFI-SHIELDED FILTER GRILLE ASSEMBLIES: For enclosures with filtered air intakes requiring EMI shielding, these assemblies are identical in design to the front ends of the KOOLTRONIC EMI/RFI Shielded Packaged Blowers. Each consists of a Grille Assembly, filter and EMI frame with integral EIA-notched flanges. For venting applications requiring no filtration, removal of the filter will not materially effect EMI attenuation.

GRILLE ASSEMBLIES

Filter Grilles Grilles Height						
Assemblies	Assemblies	Inches [metric]				
10501X	KFG1050-19	10.50 [266.7]				
Overall depth, in 0.50" [12.7mm]	cluding fasteners 0.75" [19.1mm					

0.50" [12.7mm] 0.75" [19.1mm]

OTHER VOLTAGES AND FREQUENCIES SPECIAL EXTERNAL PAINT FINISHES SPECIAL LINE CORD OR CONNECTORS *Contact KOOLTRONIC for information.

EMI/RFI SHIELDED FILTER GRILLE ASSEMBLIES

Model	Height					
KFRG875-19	10.50	[266.7]				
Overall depth, including fasteners:						
Standard Grille - 1.88 [47.8]						

Dimensions, inches [mm], are for reference only and subject to change.

KOOLTRONIC also designs and manufactures a variety of Packaged Blowers to meet *unique* specifications. We invite your inquiries about our modification and custom-design capabilities.